

**JOURNAL OF BIORESOURCES** 

journal webpage: https://jbr.rgu.ac.in

ISSN: 2394-4315 (Print) ISSN: 2582-2276 (Online)

# **RESEARCH ARTICLE**

# Diversity of Andrenidae Bees (Hymenoptera: Apoidea) in Arunachal Pradesh, Northeast India

# Chihi Umbrey, Nyabin Riso, Amarnath Karmakar, Hiren Gogoi\*

Department of Zoology, Rajiv Gandhi University, Rono-Hills, Doimukh-791112, Arunachal Pradesh, India

\*Corresponding author: hirengogoi2007@yahoo.co.in

Article No: HGJBR31; Received: 01.05.2023; Revised: 15.05.2023; Accepted: 17.10.2023; Published: 31.12.2023 Doi: https://doi.org/10.5281/zenodo.10513843

# Abstract

The bees of the family Andrenidae are short tongued and categorized under non-Apidae bee group. For the first time, this study reports Andrenidae bees from the northeastern region of India. A total of three species of bees from Andrenidae family, namely, *Andrena flavipes, Andrena rothneyi* and *Andrena savignyi* were recorded during a survey in Arunachal Pradesh and some adjoining areas of Nagaland and Assam from 2018 to 2020. They were found foraging on six forage plants, namely, *Brassica nigra* (Brassicaceae), *Coriandrum sativum* (Apiaceae), *Geranium* sp. (Geraniaceae), *Persicaria* sp. (Polygonaceae), *Anaphalis* sp. (Asteraceae), *Bidens pilosa* (Asteraceae). The *Andrena flavipes* and *Andrena rothneyi* were documented from West Kameng whereas *Andrena savignyi* was documented from Namsai district, Arunachal Pradesh and all the three species were observed rare.

Keywords: Andrena flavipes; Andrena rothneyi; Andrena savignyi; Andrenidae; Forage Plant; Northeast India

# 1. Introduction

The family Andrenidae are categorized under the order Hymenoptera which includes bees, wasps, ants, and sawflies. Bees are incredibly diverse, with around 20,000 species found across the world. They are organized into seven families: Andrenidae, Apidae, Colletidae, Halictidae, Megachilidae, Melittidae and Stenotritidae. The bees of the family Andrenidae are considered as short-tongued due to the presence of four short, similar segments in their labial palp. They are known for a distinct feature: two subantennal sutures situated below each antenna. However, in species with a black face and coarse punctation, these sutures may be difficult to recognize. Andrenidae is divided into four subfamilies: Alocandreninae, Andreninae, Panurginae, and Oxaeinae (Michener, 2007; Danforth et al., 2013; Ramos et al., 2022). All species within the Andrenidae family of bees are known for their nesting habits - they exclusively nest in soil. They construct their own burrows and create one or a short series of cells at the end of each lateral burrow. Due to these burrowing behaviours, they are often referred to as "mining bees". These bees are typically solitary and have a preference for collecting pollen from only a small range of plant species, which is known as being oligolectic in nature. The Andrenidae family of bees has a recorded number of 3,077 species found across the world. In India, 21 species have been identified, all belonging to the genus Andrena. However, there have been no recorded instances of any Andrenidae species found in Arunachal Pradesh, India (Gusenleitner and Schwarz, 2002; Dubitzky, 2006; Michener, 2007; Danforth et al., 2013; Ascher and Pickering, 2021; Bossert et al., 2021; Pisanty et al., 2022; Ramos et al., 2022).

The subfamily Andrenidae is predominantly represented by the genus *Andrena* across various regions worldwide. While Andrenidae can be found on all continents except Australia, they are relatively scarce in tropical areas of Asia. A distinguishing characteristic of *Andrena* is the conspicuous presence of large, flattened, and velvety facial foveae in female individuals, setting this genus apart from others in the family. The hind basitarsus is typically more than half the length of the hind tibia, and the stigma is wider than those found in other genera within the same subfamily.

In females, the scopa on the ventral side of the hind trochanter is a dense mass of long, curled, and branched hairs that cover the base of the femoral corbicula. This structure is known as the floccus, which can be classified as complete if all the hairs on the trochanter are long and curled. Alternatively, when the basal half of the trochanter hairs are nearly straight and short, while the distal hairs are long and curled, the floccus is considered incomplete. The basal area of the labrum is elevated. The male genitalia are usually recognized by the dorsal preapical lobe of the gonocoxite, which is not found in other genera (Bingham, 1897; Michener, 2007).

In light of limited existing documentation on the Andrenidae family of bees in Arunachal Pradesh, India, the present study was undertaken to investigate the diversity and distribution patterns of these bees in the region. The study sought to shed light on the previously unexplored status of Andrenidae bees in Arunachal Pradesh, India.

# 2. Materials and methods

## 2.1. Study area

Arunachal Pradesh, located in the Himalaya biodiversity hotspot also shares borders with the Indo-Myanmar biodiversity hotspot (Myers et al., 2000; Marchese 2015, CEPF 2023). It is the largest among the eight northeast Indian states, with an area of 83,743 km<sup>2</sup>. It is bordered by the Indian states Assam and Nagaland in the south, the neighbouring country Bhutan to the west, China to the north and northeast and Myanmar to the east and southeast (www.arunachalpradesh.gov.in). The climate of Arunachal Pradesh varies with elevation. The humid subtropical climate prevails at the lower altitude of 100-1500 m from mean sea level. Higher altitude region extending from 3500-5500 m from mean sea level meets sub-tropical highland and alpine climate. Likewise, the mountain and hill slopes are covered by alpine, temperate, tropical and subtropical forests (Singh et al., 2002).

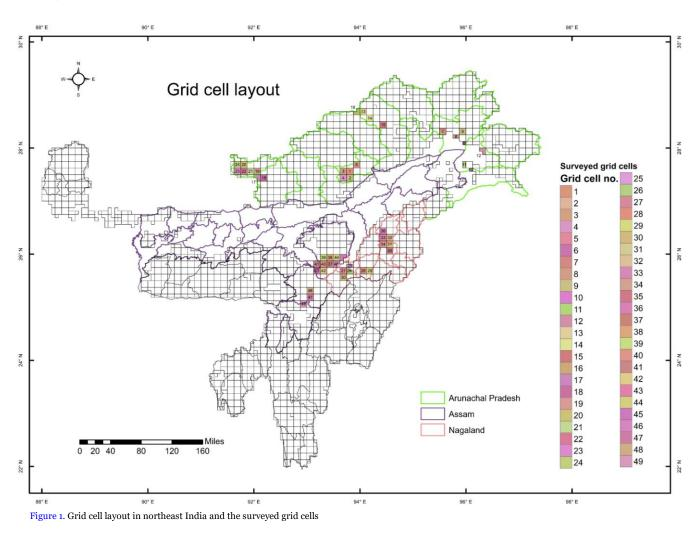


Table 1. Distribution of the recorded bees of family Andrenidae

SN	Species	Distribution	References
1	Andrena flavipes Panzer, 1799	India: Punjab	Cameron (1909), Batra (1967),
		World: Afghanistan, Albania, Armenia, Azarbaijan, Belarus,	Tadauchi and Matsumura (2007),
		Belgium, Bosnia and Herzegovina, Bulgaria, China, Croatia,	Varnava et al. (2020), Ascher and
		Denmark, Egypt, Europe, France, Georgia, Germany, Greece,	Pickering (2021)
		Guernsey, Iran, Iraq, Ireland, Israel, Italy, Jordan, Kazakhstan,	
		Kyrgyzstan, Latvia, Lebanon, Libya, Macedonia, Malta,	
		Moldova, Mongolia, Morocco, Nepal, Netherlands, North	
		Africa, Norway, Pakistan, Poland, Portugal, Romania, Russia,	
		Serbia, Slovakia, Spain, Sweden, Syria, Tajikistan, Tunisia,	
		Turkey, Turkmenistan, U.S.A, Ukraine, United Kingdom,	
		Uzbekistan	
2	Andrena rothneyi Cameron, 1897	India: Uttarakhand, Himachal Pradesh	Bingham (1897), Tadauchi and
			Matsumura (2007), Ascher and Pickering (2021)
3	Andrena savignyi Spinola, 1838	India: Uttarakhand, Punjab, Haryana, Rajasthan, Gujarat,	Cameron (1907 and 1909), Batra
		Delhi	(1967), Ahmed et al. 2020, Ascher
		World: Afghanistan, Pakistan, United Arab Emirates, Saudi Arabia, Iraq, Israel, Egypt, Libya, Tunisia, Algeria, Morocco, Spain, Malta, Italy, France	and Pickering (2021)

## 2.2. Sampling plan

To conduct a comprehensive survey of the Andrenidae bee family in Arunachal and adjoining areas, the study area was divided into five zones viz. eastern, central and western Arunachal Pradesh, Nagaland and the Karbi Hills of Assam and the grid cells for the survey were chosen accordingly. Grid cells of ~  $6.3 \times 6.3$  km, planned by the Ashoka Trust for Research in Ecology and the Environment (ATREE) in collaboration with the Department of Biotechnology (DBT), Govt. of India in the year 2018 for long term monitoring of the biodiversity and habitat parameters of the northeastern region of India were used in this study. Inside each of these grid cells, 5-10 transects of  $25 \times 1$  m were monitored for sampling purposes (Pollard, 1977). A total of 49 grid cells were monitored during the period from April 01, 2018 to March 31, 2020 (Figure 1).

#### 2.3. Data collection

The bees were collected using sweep nets between the hours of 6:00 am and 4:00 pm. Geo-coordinates and elevation were recorded using a Montana Garmin GPS. The collected specimens were processed for preservation and identification in the Laboratory of Entomology, Rajiv Gandhi University, Rono Hills, Doimukh, Arunachal Pradesh, India. The specimens were studied and photographed using Zeiss Stemi 508 microsystem and Canon EOS 80D with macrolens Canon EFS 18-135mm. Maps were prepared using ArcGIS version 10.4.

#### 2.4. Taxonomic identification

The bee species were identified based on morphological characters by consulting standard literatures (Bingham 1897, Michener 2007,

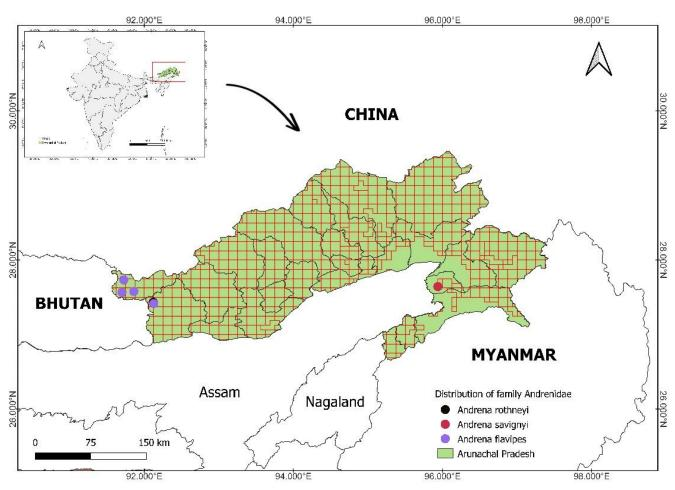


Figure 2. Distribution of family Andrenidae from Arunachal Pradesh

Tadauchi and Matsumura 2007, Ascher and Pickering 2021). Voucher specimens of all the forage plants were collected and processed into mounted herbarium sheets following Bridson and Forman (1998) and Das (2021). Plants were identified based on local floras (Kanjilal et al., 1934 – 1940; Hajra et al., 1996; Giri et al., 2008) and the accepted names were verified from www.plantsoftheworldonline.org (POWO, 2019).

# 3. Results

The present study documented first three new records of Andrenidae species viz. *Andrena rothneyi*, *Andrena flavipes* and *Andrena savignyi* from Arunachal Pradesh (Table 1; Figure 2, 3 & 4).

## Taxonomy

Family- Andrenidae Subfamily- Andreninae Genus- *Andrena* 

**Subgenus:** Oreomelissa Hirashima and Tadauchi, 1975 **Diagnosis:** The area from antennal fossae to vertex strongly convex. The 1<sup>st</sup> m-cu vein of the forewing connects to second submarginal cell beyond the centre or at the end of the cell. Narrow and deep facial fovea. Corbicula poorly developed in females.

## Andrena (Oreomelissa) rothneyi Cameron, 1897

Andrena simlaensis Cameron, 1902

#### Diagnosis

**Female:** Size 9-10 mm. Facial fovea covered with greyish felted pubescence. Mandible reddened apically. Clypeus strongly convex. Smoky wing membranes. Floccus on the hind trochanter is whitish, long, dense and curled. Metasomal terga 1 and 2 and lateral part of T3 ferroginous. Terga 2-4 with white integumentary bands.

**Material examined:** Arunachal Pradesh, West Kameng district (27.43571 °N, 92.12051 °E): 1 female, 2380 m.

Floral Association: Unknown. Remarks: New report for Arunachal Pradesh (West Kameng).

### Subgenus: Suandrena Warncke, 1968

**Diagnosis:** Absence of spines on the hind femora, hind tibial spur strongly broadened at the base, lateral face of propodeum has scattered punctures without any ridges. Males have inflated penis valve and gonostyli, tergites have blue metallic reflections.

# Andrena (Suandrena) savignyi Spinola, 1838

Andrena bipartita Brullé, 1840 Andrena bicolorata Smith, 1853 Andrena uromelana Costa, 1888 Andrena antilope Pérez, 1895 Andrena ilerda Cameron, 1907 Andrena ferozeporensis Cameron, 1909 Andrena ilerda inglisi Cockerell, 1920 Andrena bipartita aswanica Cockerell, 1938

## Diagnosis

**Female:** Size 13-14 mm. Head wider than long. Mandibles long, bidentate and apically reddened. Facial fovea covered with white felted pubescence. Integument and hairs of legs are fulvous. Tergite 1 and 2 reddish. T1- T4 with white integumentary bands.

**Material examined:** Arunachal Pradesh, Namsai district (27.64517 °N, 95.93695 °E): 2 female, 138 m.

Floral Association: Brassica nigra (Brassicaceae), Coriandrum sativum (Apiaceae).

Remarks: New report from Arunachal Pradesh (Namsai)

## Subgenus: Zonandrena Hedicke, 1933

**Diagnosis:** Medium sized bees. Head broader than long. Broad space between facial fovea and inner margin of the eye. Clypeus black and punctate, short malar area. Genal area broad. Propodeal corbicula well developed. Posterior hind tibial spur broad moderately. Three submarginal cells. Metasomal tergites punctate densely and with complete hair bands.

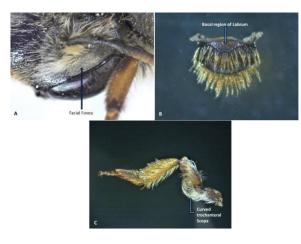


Figure 3. Genus Andrena. A: Facial fovea, B: Labrum, D: Hing leg

#### Andrena (Zonandrena) flavipes Panzer, 1799

Apis sordida Gmelin, 1790 Melitta fulvicrus Kirby, 1802 Melitta contigua Kirby, 1802 Andrena quadricincta Brullé, 1832 Andrena tricincta Brullé, 1832 Andrena fasciata Imhoff, 1832 Andrena puber Erichson, 1835 Andrena mactae Lepeletier, 1841 Andrena fulvicrus Dufour, 1841 Andrena cinerascens Eversmann, 1852 Andrena capitalis Smith, 1853 Andrena interrupta Schenck, 1869 Andrena problematica Pérez, 1903 Andrena levilabris Cameron, 1908 Andrena punjaubensis Cameron, 1909 Andrena interruptula Viereck, 1916 Andrena quadricinctula Viereck, 1916 Andrena kraussei Strand, 1921 Andrena kengracensis Cockerell, 1930 Andrena flavipes alexandrina Warncke, 1965 Andrena (Zonandrena) flavipes ibizensis Warncke, 1984 Andrena (Zonandrena) flavipes Panzer, 1799

#### Diagnosis

**Female:** Black integument. Clypeus, supraclypeal, frontal, genal and thorax region covered by long fulvous hairs. Basitibial plate complete. Scopa constitutes both black and white branched hairs. Tergite 1-4 with apical yellow bands. Tergite 5 with fulvous pre pygidial fimbriae.

**Material examined:** Arunachal Pradesh, Dirang (27.417 °N, 92.12672 °E): 1 Female, 2114 m. Tawang (27.57972 °N, 91.85929 °E): 11 Female, 2831 m, (27.56624 °N, 91.69891 °E): 1 Female, 2183 m (27.73448 °N, 91.72471 °E): 4 Female, 2543 m.

Floral Association: Anaphalis sp. (Asteraceae), Bidens pilosa (Asteraceae), Geranium sp. (Geraniaceae), Persicaria sp. (Polygonaceae).

**Remarks:** New report for Arunachal Pradesh (West Kameng and Tawang).

# 4. Discussion

#### 4.1. Diversity and distribution

All the species recorded during the study were found belonging to a single genus *Andrena* which is also reported as predominant genus in many regions across the world (Michener, 2007; Ascher and Pickering, 2021).

Andrena rothneyi, which had previously been documented in Uttarakhand and Himachal Pradesh, India (Tadauchi and Matsumura, 2007; Ascher and Pickering, 2021), has now been collected from the West Kameng district of Arunachal Pradesh, an area located in the eastern Himalayas with comparable climatic conditions to Uttarakhand. It is possible that this species is also present in neighbouring countries such as Nepal, Bhutan, Myanmar, and China.




Figure 4. A: Andrena flavipes, B: Andrena rothneyi, D: Andrena savignyi




Figure 5. Forage plants. A: *Brassica nigra* (Brassicaceae), B: *Coriandrum* sativum (Apiaceae), C: *Geranium* sp. (Geraniaceae), D: *Persicaria* sp. (Polygonaceae), E: *Anaphalis* sp. (Asteraceae), F: *Bidens pilosa* (Asteraceae).

Andrena savignyi is a cosmopolitan species with a wide range of distribution. Although it has been recorded in several Indian states, including Gujarat, Rajasthan, Delhi, Haryana, Uttarakhand, and Punjab (Ascher and Pickering, 2021), the new observation in Arunachal Pradesh marks the first time this species has been recorded in northeastern India, expanding its range in the country. The distribution of *Andrena flavipes* was found to be clustered, with an average altitude of 2417 m from sea level. Previous studies also reported the presence of this species at similar high elevations (2685 m above sea level) in India and Nepal (Tadauchi and Matsumura, 2007), indicating that this species may be well adapted to high altitude climates.

## 4.2. Forage resources

According to Wood and Sánchez (2022), all documented bees belonging to the subgenus *Suandrena* are known to forage from Brassicaceae plants. *Andrena savignyi* has been observed foraging from *Brassica* spp. (*Brassica campestris* and *Brassica napus*), accounting for 52.17% of all floral visitors in cultivated fields of *Brassica campestris* (Kratochwil et al., 2014; Mahmoud and Shebl, 2014; Akram and Sajjad, 2022). The present study also recorded the species to forage from *Brassica* sp. (*Brassica nigra*). *Andrena flavipes* were observed to forage on plants of the family Asteraceae sp. (*Bidens pilosa*) which is presented in Figure 5. Previous reports also noted the species of the genus *Andrena* to forage on *Bidens pilosa* (LaBerge, 1978; Budumajji and Raju, 2018).

# 5. Conclusion

For the first time, present study recorded evidence of Andrenidae bee species in Arunachal Pradesh and other parts of northeast India. Over a period of three years, only three species were discovered, indicating the rarity of this family in the region. Considering the effectiveness of Andrenidae bees as pollinators and their low population in the area, there is a pressing need for conservation efforts to safeguard these vital insects.

## Acknowledgements

The authors are thankful to the Department of Biotechnology (DBT), Government of India for financial support to the research project "Bioresources and Sustainable Livelihoods in North East India" (BT/01/17/NE/TAX), implemented by PI (HG), Department of Zoology at Rajiv Gandhi University for providing the necessary facilities to conduct the study, and the PCCF, Govt. of Arunachal Pradesh for granting permission to collect specimens and to Dr. Anselm Kratochwil from Osnabruck University, Germany, for his invaluable assistance in confirming the identity of the species.

#### Authors' contributions

Chihi Umbrey: Collection and Identification of the specimens; drafting of manuscript. Nyabin Riso: Collection of the specimens. Amarnath Karmakar: Collection of the specimens. Hiren Gogoi: Designed the project and arranged funding,

collection and study of the specimens; finalization of manuscript.

## **Conflict of interests**

Authors declares that there is no conflict of interests

# References

Ahmed I, Saini J, Singh LRK, Gupta D and Chandra K. 2020. *Insecta: Hymenoptera. Fauna of Haryana.* Zoological Survey of India. State Fauna Series 24: 189-220.

Akram W and Sajjad A. 2022. Pollination of Brassica campestris (Cruciferae) by Andrena savignyi (Andrenidae: hymenoptera): Female vs. Male Pollination. Sociobiology 69(1): 1-8

Ascher JS and Pickering J. 2021. Discover life bee species guide and world checklist (Hymenoptera: Apoidea: Anthophila). http://www.discoverlife.org.mp/ 20q?guide=Apoidea\_species. Accessed 5 September

Batra SW. 1967. Crop pollination and the flower relationships of the wild bees of Ludhiana, India (Hymenoptera: Apoidea). Journal of the Kansas Entomological Society 164-177.

Bingham C T. 1897. The Fauna of British India, Including Ceylon and Burma. Hymenopt-Vol. 1. Wasps and Bees. Taylor and Francis, London.

Bossert S, Wood, TJ, Patiny S, Michez D, Almeida EA et al. 2021. Phylogeny, biogeography and diversification of the mining bee family Andrenidae. Systematic Entomology 47(2): 283-302.

Bridson D. and Forman L. 1998. *The herbarium handbook* (3rd edn.). Royal Botanic Gardens, Kew, Great Britain.

Budumajii U and Solomon Raju AJ. 2018. Pollination ecology of *Bidens pilosa* L. (Asteraceae). Taiwania 63(2): 89-100.

Cameron P. 1907. Description of a new genus and some new species of Hymenoptera captured by Lieut.-Col. CG Nurse at Deesa, Matheran and Ferozepore. Journal of the Bombay Natural History Society 17(4): 1001-1012.

Cameron P. 1909. On some undescribed bees and wasps captured by lieut.-colonel CG Nurse in India. Journal of the Bombay Natural History Society 19(1): 129-138.

CEPF 2023. Explore the biodiversity hotspots. https://www.cepf.net/our-work/biodiversity-hotspots

Danforth BN, Cardinal S, Praz C, Almeida EA and Michez, D. 2013. The impact of molecular data on our understanding of bee phylogeny and evolution. Annual Review of Entomology 58: 57-78.

Das AP. 2021. Herbarium techniques. In: J. B. Bhandari and C. Gurung (Ed.) Instrumentations Manual in Biology. Narosa Publishing House, India. Pp. 78-94)

Dubitzky A. 2006. New palearctic species of the bee genus Andrena (Insecta: Hymenoptera: Andrenidae). Zootaxa. 1284(1): 1-27.

Giri GS, Pramanik A and Chowdhery HJ. 2008. *Materials for the Flora of Arunachal Pradesh, Flora of India* (Series 2, Vol. 2). Asteraceae-Ceratophyllaceae. Botanical Survey of India, Kolkata, India.

Gusenleitner F and Schwarz M. 2002. Worldwide checklist of the bee genus *Andrena* with comments and additions to Palearctic species (Hymenoptera, Apidae, Andreninae, *Andrena*). Entomofauna (Supplement 12): 1–1280.

Hajra PK, Verma DM, Giri GS. 1996. *Materials for the flora of Arunachal Pradesh* (Vol. 1). Botanical Survey of India, Calcutta, India.

Kanjilal UN, Kanjilal PC, Das A, Purkayastha C and De RN. 1934-1940. Flora of Assam (Vol I-IV). Government of Assam, Shillong.

Kratochwil A, Schwabe A and Scheuchl E. 2014. Andrena (Suandrena) portosanctana Cockerell, 1922 and A. (Suandrena) maderensis Cockerell, 1922–new taxonomical and ecological data for two closely related endemic bee species of the Madeira Archipelago, Portugal. Linzer biologische Beiträge 46(2): 1535-1567.

LaBerge WE. 1978. Andrena (Callandrena) micheneriana, a remarkable new bee from Arizona and Mexico (Apoidea: Andrenidae). Journal of the Kansas Entomological Society 592-596.

Mahmoud MF and Shebl M. 2014. Insect fauna of canola and phenology of the diamondback moth, *Plutella xylostella* L. (Lepidoptera Plutellidae) as a key pest. Redia 97: 125-132.

Marchese C. 2015. Biodiversity hotspots: A shortcut for a more complicated concept. Global Ecology and Conservation 3: 297–309.

Michener CD. 2007. *The Bees of the World*. 2nd edition. The Johns Hopkins University Press, Baltimore, MD.

Myers, N., Mittermeier, R., Mittermeier, C. et al. 2000. Biodiversity hotspots for conservation priorities. Nature 403: 853–858.

Pisanty G, Richter R, Martin T, Dettman J and Cardinal S. 2022. Molecular phylogeny, historical biogeography and revised classification of andrenine bees (Hymenoptera: Andrenidae). Molecular Phylogenetics and Evolution 170:107151.

Pollard E. 1977. Method for assessing changes in abundance of butterflies. Biological Conservation 12(2): 115-134.

POWO. 2019. Plants of the world online. Hosted by the Royal Botanic Gardens, Kew. Retrieved September 25, 2021 from http://www.plantsoftheworldonline.org.

Ramos KS, Martins AC and Melo GA. 2022. Evolution of andrenine bees reveals a long and complex history of faunal interchanges through the Americas during the Mesozoic and Cenozoic. Molecular Phylogenetics and Evolution 172: 107484.

Singh TP, Singh S, Roy PS and Rao BSP. 2002. Vegetation mapping and characterization in West Siang district of Arunachal Pradesh, India- a satellite remote sensing based approach. Current Science 83(10): 1221-1230.

Tadauchi O, Matsumura T. 2007. The genus *Andrena* collected from Nepal (Hymenoptera, Andrenidae) with redescriptions of some types of *Andrena* described from North India. Esakia 47: 1-20.

Varnava AI, Roberts SP, Michez D, Ascher JS, Petanidou T, Dimitriou S, et al. 2020. The wild bees (Hymenoptera, Apoidea) of the island of Cyprus. ZooKeys 924: 1-114.

Web portal Govt of Arunachal Pradesh (www.arunachalpradesh.gov.in)

Wood TJ and Sánchez FJO. 2022. Description of three new *Andrena* Fabricius, 1775 species from understudied parts of Iberia (Hymenoptera: Andrenidae). Boletín de la SEA (70): 114-123.



©JBR2023 Published by Centre with Potential for Excellence in Biodiversity, Rajiv Gandhi University, Rono Hills, Doimukh-791112, Itanagar, Arunachal Pradesh, India. Visit: https://jbr.rgu.ac.in; Email: editor.jbr@rgu.ac.in; Phone: +91-8131871644